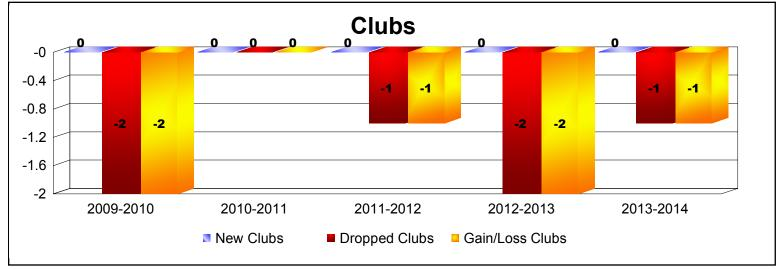
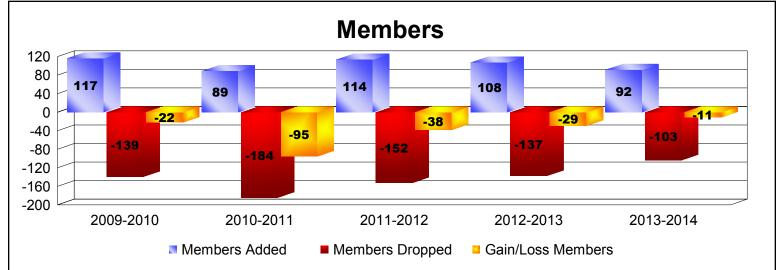
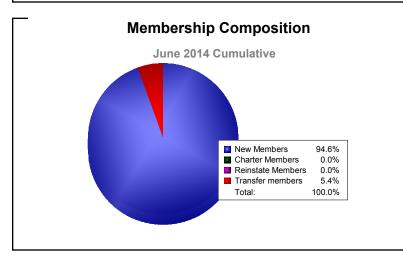
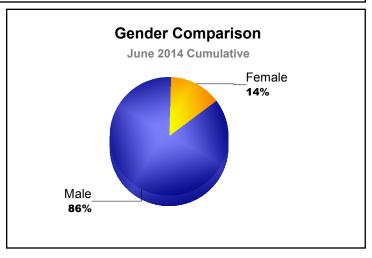
District 101VG As of June 2014 Cumulative

Year	New Clubs	Dropped Clubs	Gain/ Loss Clubs	New Members	Charter Members	Reinstate Members	Transfer Members	Total Member Added	Total Members Dropped	Gain/ Loss Members
2009-2010	0	-2	-2	107	0	2	8	117	-139	-22
2010-2011	0	0	0	79	0	2	8	89	-184	-95
2011-2012	0	-1	-1	99	0	9	6	114	-152	-38
2012-2013	0	-2	-2	98	0	0	10	108	-137	-29
2013-2014	0	-1	-1	87	0	0	5	92	-103	-11
Average	0	-1	-1	94	0	3	7	104	-143	-39









MBR0065 Page 1 of 1 9/2/2014 12:29:23PM